SANI-LAV FRODUCTS

Wall Mount Stainless Steel Scrub Sink

Model 5318

Product Specifications

Seamless welded construction of 14 gauge type 304 stainless steel with a 1-1/2" rolled rim on front and sides. Exposed surfaces have a uniformed satin finish.

Outside Dimensions	25" x 20" x 18-1/2" High
Inside Bowl Size	22" x 16-1/2" x 10-1/2" Deep
Back Splash Height	8"
Faucet Mounting Center	8"
Faucet Mounting Holes	7/8"
Drain Opening	3-1/2"
Finish	Satin
Strainer	Basket Type
Wall Mounting Bracket	1/4" dia. Mounting Holes

Includes

- (1) Wall Mount Sink
- (1) Strainer assembly with basket
- (2) Wall-mounting brackets
- (2) Support brackets

Product Compliance

NSF/ANSI 2 Food Equipment



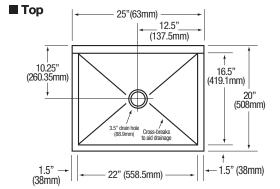


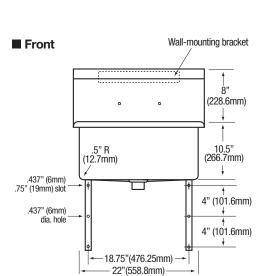
Project:
Contact:
Date:
Approval:
Notes:

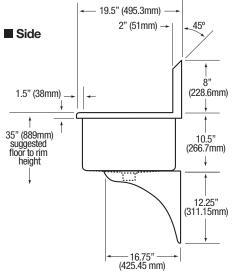
Part: _____ Quantity: _____



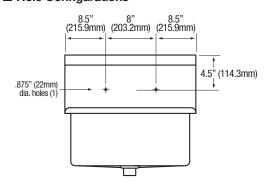
Wall Mount Stainless Steel Scrub Sink Model 5318







■ Hole Configurations



■ Wall Mounting Detail

